



#### **Islamic Benchmark Test**

اختبار التربية الإسلامية المعياري

The progress report within the academic year Based on Expected Benchmark Ranges

تقرير التقدم خلال العام الداراسي بناء على نطاقات قياس الأداء المتوقع



#### **School Name**

Release Date: 2023-12-23

www.abt-assessments.com

support@abt-assessments.com



































#### What is A.B.T assessments!

- In order to deliver the Arabic/Islamic/Social Studies and Reading to students, we follow the international standards in all our Benchmark Tests.
- A.B. T is an online Benchmark assessment for the subjects of the Arabic language, Islamic Education, Social studies, and Reading for Arabs and Non-Arabs in the UAE, Qatar, KSA, Egypt, Oman, Kuwait, Bahrain and the rest of the world.
- There are three assessments during the year: September Round February Round – May Round.
- High-Quality assessments to measure students' skills and accurately reflect their knowledge.
- The reports are generated from the baseline assessment and the end ofyear assessment, outlining student progress and attainment throughout the year.
- Each student will have an individual report generated for them after each assessment.
- This data will be represented in chart form and will show analysis based on internal and external benchmarks.
- An overall school report will be generated based on attainment and progress for each year group and level.
- There is a comparison report between the schools according to the curriculums, Grades, Boys & Girls, SEN and the countries.
- The Growth reports available also to measure the progress trends over time.
- The assessments for Arabs and Non-Arabs from Grade 1 to Grade 12

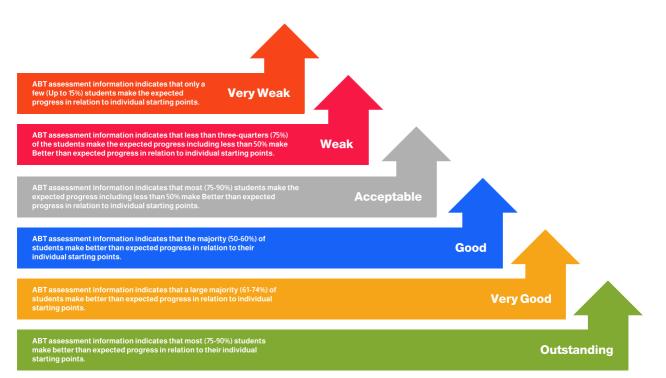
**Understand - Evaluate - Apply your knowledge** 



### The Progress Ranges Within The Academic Year

Starting Point	Below expected progress	Expected progress	Better than expected progress
0-49	Less than 5 Marks Improvements	Between 5-10 Marks Improvements	More than 10 Marks Improvements
50-69	Less than the starting point	0-5 Marks Improvements	More than 5 Improvements
70-100	More than 10 Marks Regression	Between 5-10 Marks Regression	less than 5 Marks Regression

### The Progress Ranges





# In this report, we analyse the below points

Overall data for the selected Grade/Grades Showing the progress and the attainment from the starting point including below, inline and above the curriculum expectations.	
Skills analysis to Showing the progress and the attainment for the four skills from the starting point for Reading, Listening, Writing and Speaking.	
Gender analysis for Boys and Girls Showing the progress and the attainment from the starting point including below, inline and above the curriculum expectations.	Å
Students of determination to the progress and the attainment from the starting point including below, inline and showing above the curriculum expectations.	
Local Students to showing the progress and the attainment from the starting point including below, inline and above the curriculum expectations for Emirati, Qatari, Bahraini, Saudi, Kuwaiti, Egyptian, Omani or globally.	**************************************

#### **Islamic Education Benchmark Test**

Is.B.T – Islamic Benchmark Test is a High-quality online assessment for Islamic Education.

#### There are two versions of the assessment:

- Arabic version for Arabs students
- English version for Non-Arabs students

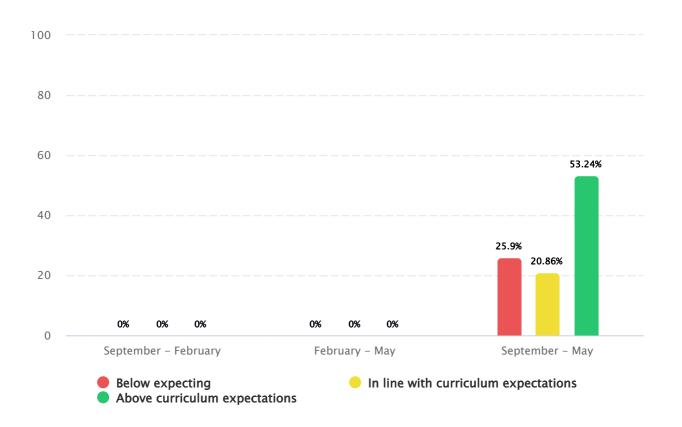
#### Islamic Benchmark Test covers all the six elements of Islamic:

- The Holy Qur'an and Hadeeth
- Islamic values and Principles
- Islamic law and Etiquettes
- Seerah and Islamic figures
- Faith
- Identity and Belonging



## Grade 1 Arabs Progress - 2022/2023 - 2022/2023

Rounds	Below expected	Expected progress	Better than expected	Total	Judgement
September - February	0 Student = 0%	0 Student = 0%	0 Student = 0%	0	-
February - May	0 Student = 0%	0 Student = 0%	0 Student = 0%	0	-
September - May	36 Student = 25.9%	29 Student = 20.86%	74 Student = 53.24%	139	Weak



# Summary Grade 1 Arabs Progress - 2022/2023 - 2022/2023

Boys	Below expected	Expected progress	Better than expected	Total	Judgement
September - February	0 Student = 0%	0 Student = 0%	0 Student = 0%	0	-
February - May	0 Student = 0%	0 Student = 0%	0 Student = 0%	0	-
September - May	22 Student = 27.85%	15 Student = 18.99%	42 Student = 53.16%	79	Weak

Girls	Below expected	Expected progress	Better than expected	Total	Judgement
September - February	0 Student = 0%	0 Student = 0%	0 Student = 0%	0	-
February - May	0 Student = 0%	0 Student = 0%	0 Student = 0%	0	-
September - May	14 Student = 23.33%	14 Student = 23.33%	32 Student = 53.33%	60	Good

SEN	Below expected	Expected progress	Better than expected	Total	Judgement
September - February	0 Student = 0%	0 Student = 0%	0 Student = 0%	0	-
February - May	0 Student = 0%	0 Student = 0%	0 Student = 0%	0	-
September - May	0 Student = 0%	0 Student = 0%	0 Student = 0%	0	- )

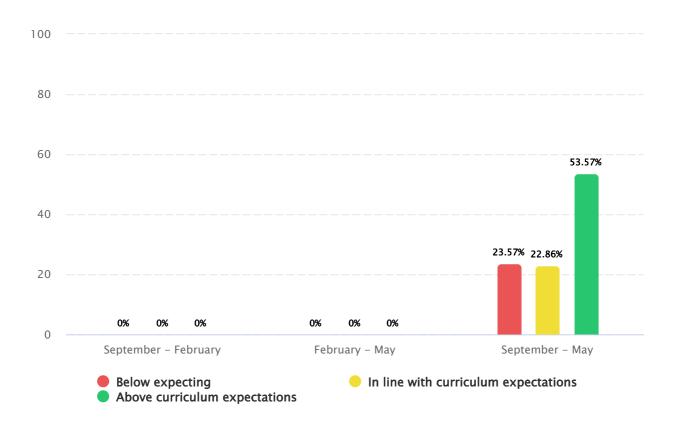
Emirati	Below expected	Expected progress	Better than expected	Total	Judgement
September - February	0 Student = 0%	0 Student = 0%	0 Student = 0%	0	-
February - May	0 Student = 0%	0 Student = 0%	0 Student = 0%	0	-
September - May	36 Student = 26.28%	28 Student = 20.44%	73 Student = 53.28%	137	Weak

Emirati Boys	Below expected	Expected progress	Better than expected	Total	Judgement
September - February	0 Student = 0%	0 Student = 0%	0 Student = 0%	0	-
February - May	0 Student = 0%	0 Student = 0%	0 Student = 0%	0	-
September - May	22 Student = 28.57%	14 Student = 18.18%	41 Student = 53.25%	77	Weak

Emirati Girls	Below expected	Expected progress	Better than expected	Total	Judgement
September - February	0 Student = 0%	0 Student = 0%	0 Student = 0%	0	-
February - May	0 Student = 0%	0 Student = 0%	0 Student = 0%	0	-
September - May	14 Student = 23.33%	14 Student = 23.33%	32 Student = 53.33%	60	Good

## Grade 2 Arabs Progress - 2022/2023 - 2022/2023

Rounds	Below expected	<b>Expected progress</b>	Better than expected	Total	Judgement
September - February	0 Student = 0%	0 Student = 0%	0 Student = 0%	0	-
February - May	0 Student = 0%	0 Student = 0%	0 Student = 0%	0	-
September - May	33 Student = 23.57%	32 Student = 22.86%	75 Student = 53.57%	140	Good



# Summary Grade 2 Arabs Progress - 2022/2023 - 2022/2023

Boys	Below expected	Expected progress	Better than expected	Total	Judgement
September - February	0 Student = 0%	0 Student = 0%	0 Student = 0%	0	-
February - May	0 Student = 0%	0 Student = 0%	0 Student = 0%	0	-
September - May	16 Student = 22.86%	14 Student = 20%	40 Student = 57.14%	70	Good

Girls	Below expected	Expected progress	Better than expected	Total	Judgement
September - February	0 Student = 0%	0 Student = 0%	0 Student = 0%	0	-
February - May	0 Student = 0%	0 Student = 0%	0 Student = 0%	0	-
September - May	17 Student = 24.29%	18 Student = 25.71%	35 Student = 50%	70	Good

SEN	Below expected	Expected progress	Better than expected	Total	Judgement
September - February	0 Student = 0%	0 Student = 0%	0 Student = 0%	0	-
February - May	0 Student = 0%	0 Student = 0%	0 Student = 0%	0	-
September - May	0 Student = 0%	0 Student = 0%	0 Student = 0%	0	- )

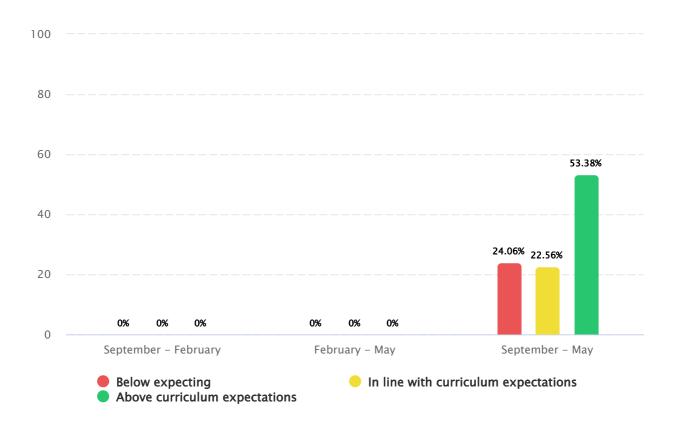
Emirati	Below expected	Expected progress	Better than expected	Total	Judgement
September - February	0 Student = 0%	0 Student = 0%	0 Student = 0%	0	-
February - May	0 Student = 0%	0 Student = 0%	0 Student = 0%	0	-
September - May	31 Student = 23.13%	32 Student = 23.88%	71 Student = 52.99%	134	Good

Emirati Boys	Below expected	Expected progress	Better than expected	Total	Judgement
September - February	0 Student = 0%	0 Student = 0%	0 Student = 0%	0	-
February - May	0 Student = 0%	0 Student = 0%	0 Student = 0%	0	-
September - May	15 Student = 22.39%	14 Student = 20.9%	38 Student = 56.72%	67	Good

Emirati Girls	Below expected	<b>Expected progress</b>	Better than expected	Total	Judgement
September - February	0 Student = 0%	0 Student = 0%	0 Student = 0%	0	-
February - May	0 Student = 0%	0 Student = 0%	0 Student = 0%	0	-
September - May	16 Student = 23.88%	18 Student = 26.87%	33 Student = 49.25%	67	Acceptable

## Grade 3 Arabs Progress - 2022/2023 - 2022/2023

Rounds	Below expected	<b>Expected progress</b>	Better than expected	Total	Judgement
September - February	0 Student = 0%	0 Student = 0%	0 Student = 0%	0	-
February - May	0 Student = 0%	0 Student = 0%	0 Student = 0%	0	-
September - May	32 Student = 24.06%	30 Student = 22.56%	71 Student = 53.38%	133	Good



# Summary Grade 3 Arabs Progress - 2022/2023 - 2022/2023

Boys	Below expected	<b>Expected progress</b>	Better than expected	Total	Judgement
September - February	0 Student = 0%	0 Student = 0%	0 Student = 0%	0	-
February - May	0 Student = 0%	0 Student = 0%	0 Student = 0%	0	-
September - May	19 Student = 30.16%	14 Student = 22.22%	30 Student = 47.62%	63	Weak

Girls	Below expected	Expected progress	Better than expected	Total	Judgement
September - February	0 Student = 0%	0 Student = 0%	0 Student = 0%	0	-
February - May	0 Student = 0%	0 Student = 0%	0 Student = 0%	0	-
September - May	13 Student = 18.57%	16 Student = 22.86%	41 Student = 58.57%	70	Good

SEN	Below expected	Expected progress	Better than expected	Total	Judgement
September - February	0 Student = 0%	0 Student = 0%	0 Student = 0%	0	-
February - May	0 Student = 0%	0 Student = 0%	0 Student = 0%	0	-
September - May	0 Student = 0%	0 Student = 0%	0 Student = 0%	0	- )

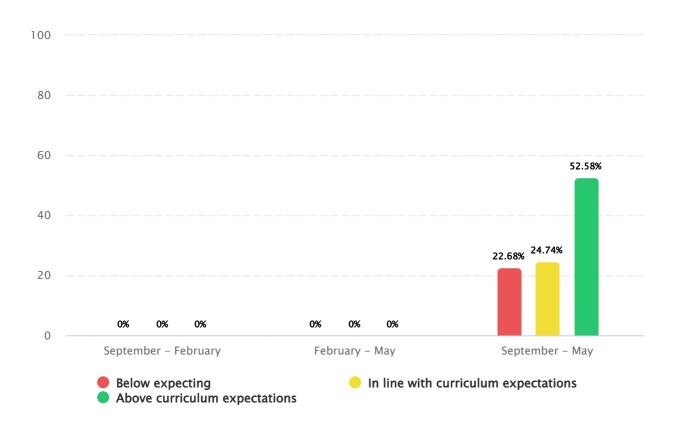
Emirati	Below expected	Expected progress	Better than expected	Total	Judgement
September - February	0 Student = 0%	0 Student = 0%	0 Student = 0%	0	-
February - May	0 Student = 0%	0 Student = 0%	0 Student = 0%	0	-
September - May	30 Student = 23.81%	28 Student = 22.22%	68 Student = 53.97%	126	Good

Emirati Boys	Below expected	Expected progress	Better than expected	Total	Judgement
September - February	0 Student = 0%	0 Student = 0%	0 Student = 0%	0	-
February - May	0 Student = 0%	0 Student = 0%	0 Student = 0%	0	-
September - May	17 Student = 29.31%	12 Student = 20.69%	29 Student = 50%	58	Weak

Emirati Girls	Below expected	Expected progress	Better than expected	Total	Judgement
September - February	0 Student = 0%	0 Student = 0%	0 Student = 0%	0	-
February - May	0 Student = 0%	0 Student = 0%	0 Student = 0%	0	-
September - May	13 Student = 19.12%	16 Student = 23.53%	39 Student = 57.35%	68	Good

## Grade 4 Arabs Progress - 2022/2023 - 2022/2023

Rounds	Below expected	Expected progress	Better than expected	Total	Judgement
September - February	0 Student = 0%	0 Student = 0%	0 Student = 0%	0	-
February - May	0 Student = 0%	0 Student = 0%	0 Student = 0%	0	-
September - May	22 Student = 22.68%	24 Student = 24.74%	51 Student = 52.58%	97	Good



# Summary Grade 4 Arabs Progress - 2022/2023 - 2022/2023

Boys	Below expected	<b>Expected progress</b>	Better than expected	Total	Judgement
September - February	0 Student = 0%	0 Student = 0%	0 Student = 0%	0	-
February - May	0 Student = 0%	0 Student = 0%	0 Student = 0%	0	-
September - May	16 Student = 27.12%	12 Student = 20.34%	31 Student = 52.54%	59	Weak

Girls	Below expected	Expected progress	Better than expected	Total	Judgement
September - February	0 Student = 0%	0 Student = 0%	0 Student = 0%	0	-
February - May	0 Student = 0%	0 Student = 0%	0 Student = 0%	0	-
September - May	6 Student = 15.79%	12 Student = 31.58%	20 Student = 52.63%	38	Good

SEN	Below expected	Expected progress	Better than expected	Total	Judgement
September - February	0 Student = 0%	0 Student = 0%	0 Student = 0%	0	-
February - May	0 Student = 0%	0 Student = 0%	0 Student = 0%	0	-
September - May	1 Student = 100%	0 Student = 0%	0 Student = 0%	1	Very Weak

Emirati	Below expected	Expected progress	Better than expected	Total	Judgement
September - February	0 Student = 0%	0 Student = 0%	0 Student = 0%	0	-
February - May	0 Student = 0%	0 Student = 0%	0 Student = 0%	0	-
September - May	21 Student = 23.6%	24 Student = 26.97%	44 Student = 49.44%	89	Acceptable

<b>Emirati Boys</b>	Below expected	Expected progress	Better than expected	Total	Judgement
September - February	0 Student = 0%	0 Student = 0%	0 Student = 0%	0	-
February - May	0 Student = 0%	0 Student = 0%	0 Student = 0%	0	-
September - May	15 Student = 27.78%	12 Student = 22.22%	27 Student = 50%	54	Weak

Emirati Girls	Below expected	<b>Expected progress</b>	Better than expected	Total	Judgement
September - February	0 Student = 0%	0 Student = 0%	0 Student = 0%	0	-
February - May	0 Student = 0%	0 Student = 0%	0 Student = 0%	0	-
September - May	6 Student = 17.14%	12 Student = 34.29%	17 Student = 48.57%	35	Acceptable